

# Daily Derivatives & Market Report

#### **CONTENTS**

Page No.	Particulars
2	Market Summary
3	Nifty Futures – Derivatives Snap
4	Bank Nifty Futures – Derivatives Snap
5	Activity in Nifty Options
6	What do Nifty Technical suggest
7	Derivative Analysis
8	Disclaimer

# Index Trend Analysis

Pivot(Daily)	Close	S2	S1	Pivot	R1	R2	Daily	Weekly	Monthly
Nifty	10147	10037	10092	10157	10212	10277	Sell	Neutral	Neutral
Sensex	33847	33557	33702	33888	34033	34219	Sell	Neutral	Neutral
Nifty Futures	10182	10040	10111	10164	10235	10287	Sell	Neutral	Neutral
Bank Nifty	24972	24621	24797	24961	25136	25300	Sell	Sell	Neutral
CNX IT	14015	13704	13859	14133	14288	14562	Sell	Neutral	Buy
CNX Midcap	16168	15867	16017	16172	16323	16478	Sell	Sell	Neutral
CNX Small Cap	5803	5697	5750	5805	5857	5912	Sell	Sell	Neutral



#### Market Summary

Domestic Indices	Close	Points	% Chg
SENSEX	33847.2	-287.2	-0.8
NIFTY	10146.8	-98.5	-1.0
MIDCAP	13834.5	-124.4	-0.9
SMLCAP	13637.2	-167.7	-1.2
BSEFMC	11051.4	-132.1	-1.2
AUTO	19430.0	-142.9	-0.7
POWER	1945.0	1.9	0.1
REALTY	1581.9	6.5	0.4
BSE IT	13795.6	-395.8	-2.8
BANKEX	27899.6	-78.5	-0.3
OILGAS	12783.4	-42.1	-0.3
METAL	12634.5	-88.1	-0.7

Currency Futures	Close	Pre. Pts	% Chg
29-Oct-18 EUR-INR	84.39	84.65	-0.31
29-Oct-18 USD-INR	73.60	73.58	0.02
29-Oct-18 GBP-INR	95.56	95.82	-0.27
29-Oct-18 JPY-INR	65.58	65.27	0.48

Advance/ Decline	Adv	Dec	Un Ch.
NSE	490	1333	78
BSE	759	1832	134

FII/DII Capital Mkt*	Buy	Sell	Net
FII	4997	5337	(340)
DII	4907	4791	116

\*NOTE: - FII AND DII data figure is provisional

# Market Commentary

Bears continued to be in a dominant position on Tuesday, as key equity indices closed the trading session lower for fourth consecutive session. After weak start, the markets remained in negative territory for whole day, amid reports that the crude oil import bill for India is expected to increase by \$37 billion to \$125 billion during the current financial year (2018-19, or FY19) - a 42% spike over the 2017-18 (FY18) bill of \$88 billion. Domestic sentiments also got cautious with a private report stating that India is the second-most underinsured country in the world with an insurance gap of \$27 billion (approximately Rs 1.98 lakh crore). Anxiety remained among the investors with another private report stating that the government doesn't have centralised information as yet on prosecutions launched against persons identified for suspicious cash deposits. Responding to an RTI filing by FE, the I-T department, however, said 11.8 lakh of the 23.5 lakh persons identified for suspicious post-demonetisation deposits and sent notices to by it on the e-filing portal replied to the gueries raised.

The street also got worried after Moody's Investors Service in its latest report stated that the profitability of Indian banks is 'distinctively weak' compared to those in BRICS nations. The report explained that system wide asset quality in India is weak due to stressed public sector banks, which dominate the sector. However, market participants failed to take any sense of relief with EEPC India's statement that the government is responding well to the rising trade tensions between the world's two largest economies

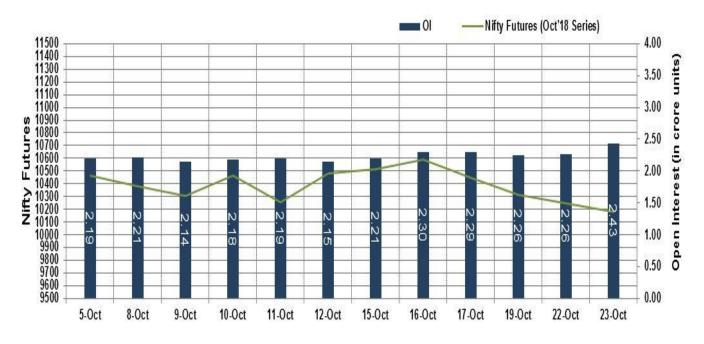
#### Market Turnover & FII Derivative Data

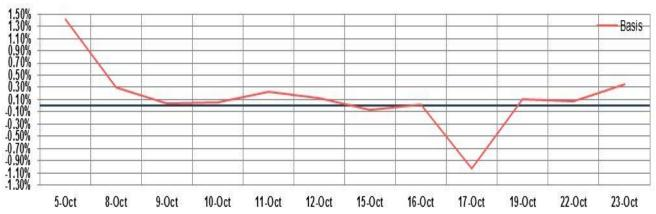
Market TO	Current	Previous	Net%
BSE CASH	2738	2568	7
NSE CASH	32284	30814	5
NSE FO	982011	871268	13

FII Derivatives	Buy	Sell	Net
Ind. Futures	12148	12725	(577)
Ind. Options	120978	120436	542
Stk. Futures	41054	41245	(191)
Stk. Options	6969	7015	(46)



## Nifty Futures

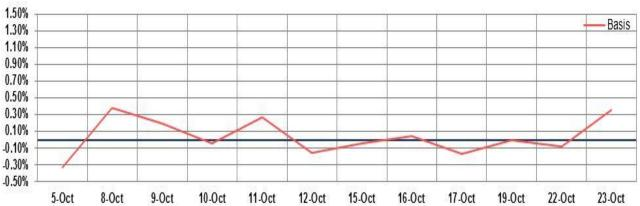






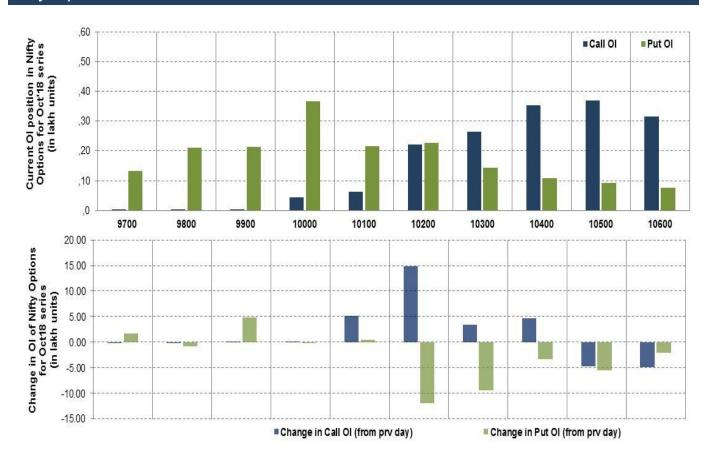
## Bank Nifty Futures







### Nifty Options



Note – Change in OI of Nifty Options refers to change from previous trading day Source-NSE, SIHL Derivatives Research (Institutional Equities)

- → Among Nifty calls 10,500 SP from the Oct month expiry was the most active call with a reduction of 0.47 million in open interest.
- → Among Nifty puts, 10,000 SP from the Oct month expiry was the most active put with a reduction of 0.01 million open interests.
- → The maximum OI outstanding for Calls was at 10,500 SP (3.70mn) and that for Puts was at 10,000 SP (3.66mn)



## Nifty Technical & Indices Levels



Nifty Cash prices have settled at 10146.80 down by 0.96 percent from the previous close. On the upper side it has resistance of 10250 and 10300 levels, while lower side it has support of 10050 and 10000 levels. Intraday traders should be cautious and take position accordingly.



Fresh Longs ↑ Open Interest ↑ Pr					
Script	Prev. OI	Cur. OI	% Chg. OI	LTP	Price % Chg
-	-	-	-	-	-
-	-	-	-	-	-
-	-	-	-	-	-
-	-	-	-	-	-
Short-Covering <b>→</b> Open Interest	Price				
Script	Prev. OI	Cur. OI	% Chg. OI	LTP	Price % Chg
IBULHSGFIN	14,644,000	8,483,500	-42.07	725.45	3.30
PEL	2,867,792	1,635,934	-42.95	1909.30	1.32
HDFC	18743000	10100000	-46.11	1687.45	1.79
ADANIENT	15292000	7736000	-49.41	169.50	0.62
Fresh Shorts ↑ Open Interest ↓ P					
Script	Prev. OI	Cur. OI	% Chg. OI	LTP	Price % Chg
-	-	-	-	-	-
-	-	-	-	-	-
-	-	-	-	-	-
-	-	-	-	-	-
Long Unwinding   ◆ Open Interest	<b>→</b> Price				
Script	Prev. OI	Cur. OI	% Chg. OI	LTP	Price % Chg
WIPRO	24,249,600	12,900,000	-46.80	308.55	-4.04
MRPL	4,302,000	2,250,000	-47.70	83.50	-0.06
TECHM	12,064,800	6,290,400	-47.86	668.40	-1.34
ALBK	10,549,000	5,401,000	-48.80	35.85	-2.32



#### Disclaimer:

The Information provided by SMS or in newsletter or in any document has been prepared by Shah Investor's Home Ltd (SIHL). The Information provided by SMS or in newsletter does not constitute an offer or solicitation for the purchase or sale of any financial instrument or as an official confirmation of any transaction. The information contained herein is from publicly available data or other sources believed to be reliable, but we do not represent that it is accurate or complete and it should not be relied on as such. SIHL or any of its affiliates/ group companies shall not be in any way responsible for any loss or damage that may arise to any person from any inadvertent error in the information contained in this report or SMS. This Information provided by SMS, reports or in newsletter is provided for assistance only and is not intended to be and must not alone be taken as the basis for an investment decision. The user assumes the entire risk of any use made of this information. Each recipient of this Information provided by SMS, report or in newsletter should make such investigation as it deems necessary to arrive at an independent evaluation of an investment in the securities of companies referred to in this information provided by SMS, report or in newsletter (including the merits and risks involved), and should consult his own advisors to determine the merits and risks of such investment. The investment discussed or views expressed may not be suitable for all investors. This information is strictly confidential and is being furnished to you solely for your information.

The information should not be reproduced or redistributed or passed on directly or indirectly in any form to any other person or published, copied, in whole or in part, for any purpose. The information provided by report or SMS is not directed or intended for distribution to, or use by, any person or entity who is a citizen or resident of or located in any locality, state, country or other jurisdiction, where such distribution, publication, availability or use would be contrary to law, regulation or which would subject SIHL and affiliates/ group companies to any registration or licensing requirements within such jurisdiction. The distribution of this Information provided by SMS or in newsletter in certain jurisdictions may be restricted by law, and persons in whose possession this Information provided by SMS or in newsletter comes, should inform themselves about and observe, any such restrictions. The information given or Information provided by SMS, report or in newsletter is as of the date of the issue date of report or the date on which SMS provided and there can be no assurance that future results or events will be consistent with this information. This information is subject to change without any prior notice. SIHL reserves the right to make modifications and alterations to this statement as may be required from time to time. However, SIHL is under no obligation to update or keep the information current.

Nevertheless, SIHL is committed to providing independent and transparent recommendation to its client and would be happy to provide any information in response to specific client queries. Neither SIHL nor any of its affiliates, group companies, directors, employees, agents or representatives shall be liable for any damages whether direct, indirect, special or consequential including lost revenue or lost profits that may arise from or in connection with the use of the information. Past performance is not necessarily a guide to future performance. The disclosures of interest statements incorporated in the Information provided by SMS, report or in newsletter are provided solely to enhance the transparency and should not be treated as endorsement of the views expressed in the report. The analyst for this report certifies that all of the views expressed in this report accurately reflect his or her personal views about the subject company or companies and its or their securities, and no part of his or her compensation was, is or will be, directly or indirectly related to specific recommendations or views expressed in this report.

#### About Us:

Shah Investor's Home Ltd (SIHL) is an ISO 9001:2008 Certified financial Services Company established in 1994 at Ahmadabad, Gujarat. Customer satisfaction is guaranteed through our diversified product portfolio, professional management and customer first attitude. SIHL was the first broking house in Gujarat with membership in National Securities Depository Ltd (NSDL) and was the first broking name providing services in NSE F&O in Ahmedabad. Today, SIHL ranks among the top most players in Gujarat in retail stock broking area with 45 branches, 350 franchisee across India and providing service to more than 1.25.000 clients.